

Student Services and Amenities Fee (SSAF) Student Survey 2024

Results

DVC Education Portfolio

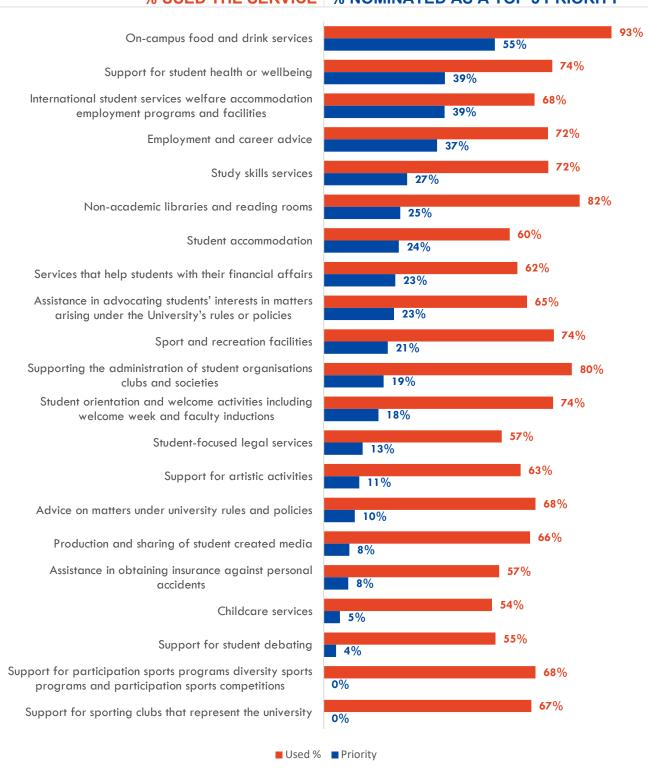
STUDENT USE OF ON-CAMPUS SERVICES AND PRIORITY RANKING

(SSAF survey; 9076 respondents; values are % of respondents)

Services are listed in descending order by % of students who nominated them as a top-5 priority

NOTE: The services support for participation sports programs diversity sports programs and participation sports competition and support for sporting clubs that represent the university were not listed as options in the prioritisation question

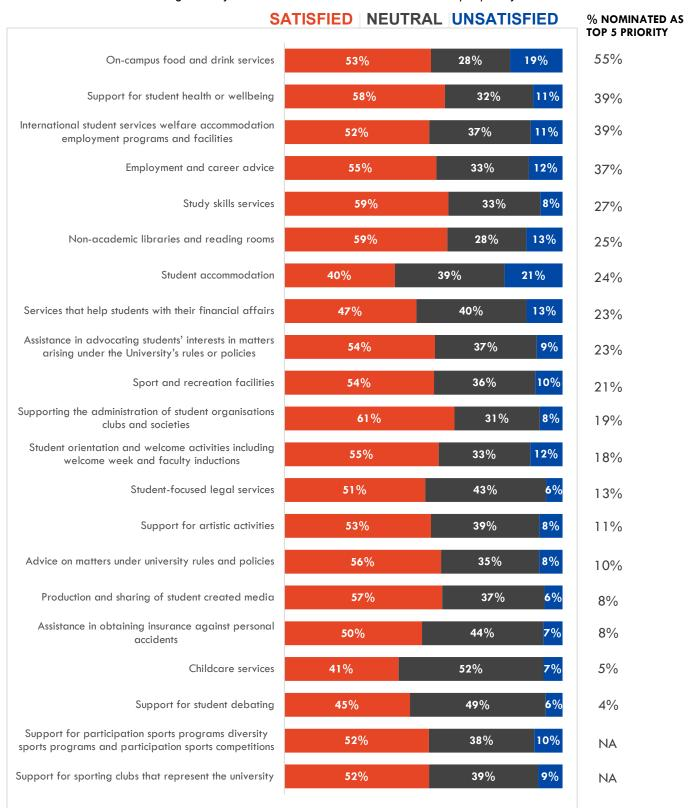
% USED THE SERVICE | % NOMINATED AS A TOP 5 PRIORITY



STUDENT SATISFACTION WITH ON-CAMPUS SERVICES

(SSAF survey; 9076 respondents; values are % of respondents)

Services are listed in descending order by % of students who nominated them as a top-5 priority

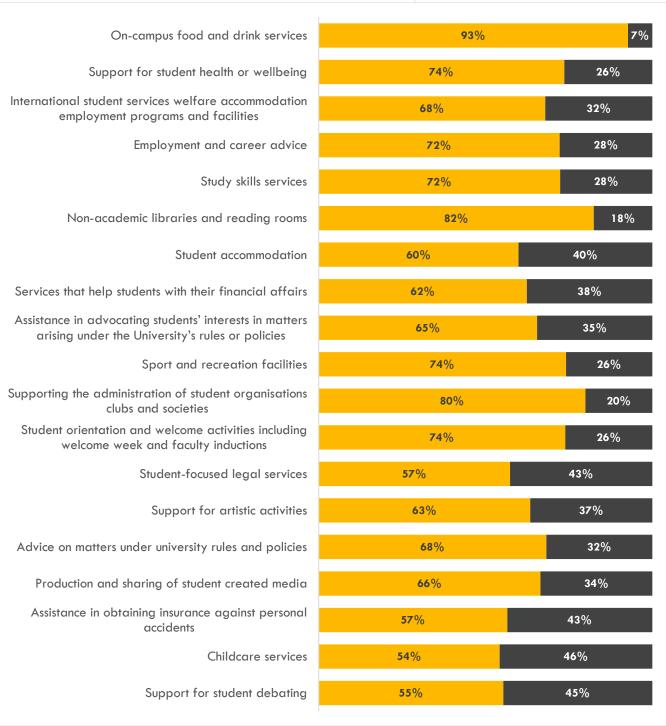


STUDENT USE OF ON-CAMPUS SERVICES

(SSAF survey; 9076 respondents; values are % of respondents)

Services are listed in descending order by % of students who nominated them as a top-5 priority

USED THE SERVICE | DID NOT USE THE SERVICE







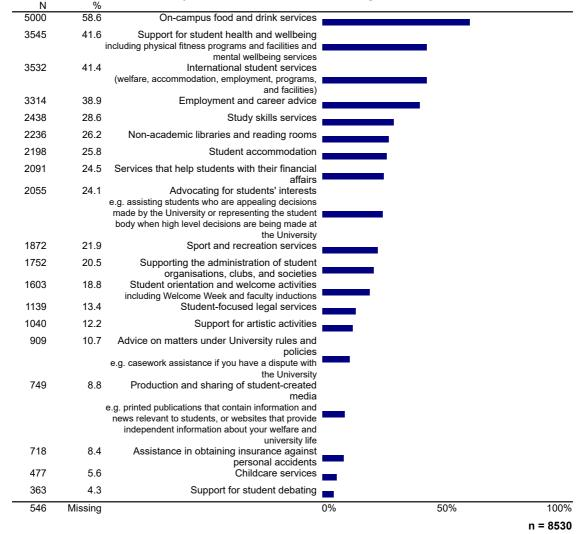
Itemised Student Feedback Report .

Semester 1 2024

Student Services and Amenities Fee

n enrolled response 9076 70000 13%

To help inform the distribution of SSAF funding for next year, please select the top 5 services and amenities that you would like to see funding directed to:



Based on your experience this year, how satisfied have you been with the following services and amenities (including via a student organisation):

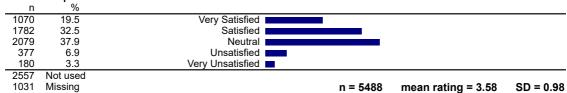
On-campus food and drink services

n	%				
1373	17.5	Very Satisfied			
2759	35.2	Satisfied			
2227	28.4	Neutral			
1077	13.7	Unsatisfied			
404	5.2	Very Unsatisfied			
618	Not used				
618	Missing		n = 7840	mean rating = 3.46	SD = 1.09

Sport and recreation facilities

n	%				
1229	19.7	Very Satisfied			
2125	34.1	Satisfied			
2275	36.5	Neutral			
422	6.8	Unsatisfied			
186	3.0	Very Unsatisfied			
2179	Not used				
660	Missing		n = 6237	mean rating = 3.61	SD = 0.97

Support for participation sports programs, diversity sports programs, and participation sports competitions



Support for sporting clubs that represent the University

n	%				
1044	19.5	Very Satisfied			
1742	32.5	Satisfied Satisfied			
2101	39.2	Neutral Neutral			
308	5.7	Unsatisfied			
162	3.0	Very Unsatisfied			
2654	Not used				
1065	Missing		n = 5357	mean rating = 3.60	SD = 0.96

Support for student organisations, clubs, and societies

n	%				
1321	20.0	Very Satisfied			
2729	41.2	Satisfied			
2030	30.7	Neutral			
380	5.7	Unsatisfied			
161	2.4	Very Unsatisfied			
1664	Not used				
791	Missing		n = 6621	mean rating = 3.71	SD = 0.93

Childcare services

	n	%		
_	785	17.5	Very Satisfied	
	1053	23.5	Satisfied	
	2333	52.1	Neutral	İ
	179	4.0	Unsatisfied	
_	127	2.8	Very Unsatisfied ■	
	3783	Not used		
	816	Missing	n = 4477 mea	an rating = 3.49 SD = 0.92

Support for student health or wellbeing

n	%				
1227	20.3	Very Satisfied			
2269	37.5	Satisfied			
1918	31.7	Neutral			
458	7.6	Unsatisfied			
183	3.0	Very Unsatisfied			
2171	Not used				
850	Missing		n = 6055	mean rating = 3.64	SD = 0.98

Student accommodation

n	%				
834	16.9	Very Satisfied			
1124	22.8	Satisfied Satisfied			
1941	39.4	Neutral Neutral			
589	12.0	Unsatisfied			
436	8.9	Very Unsatisfied			
3299	Not used				
853	Missing		n = 4924	mean rating = 3.27	SD = 1.14

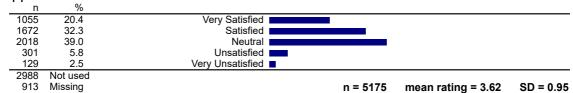
Support for student debating

n	%				
858	18.9	Very Satisfied			
1191	26.3	Satisfied Satisfied			
2213	48.8	Neutral Neutral			
159	3.5	Unsatisfied			
114	2.5	Very Unsatisfied ■			
3661	Not used				
880	Missing		n = 4535	mean rating = 3.56	SD = 0.92

Non-academic libraries and reading rooms

n	%				
1465	21.7	Very Satisfied			
2485	36.8	Satisfied			
1917	28.4	Neutral			
656	9.7	Unsatisfied			
222	3.3	Very Unsatisfied			
1439	Not used				
892	Missing		n = 6745	mean rating = 3.64	SD = 1.03

Support for artistic activities



Support for the production and sharing of student-created media

n	%				
1166	21.6	Very Satisfied I			
1902	35.2	Satisfied I			
1987	36.8	Neutral I			
222	4.1	Unsatisfied I			
129	2.4	Very Unsatisfied I			
2728	Not used				
942	Missing		n = 5406	mean rating = 3.69	SD = 0.93

Based on your experience this year, how satisfied have you been with the following information or advice-based services available at the University (including via a student organisation):

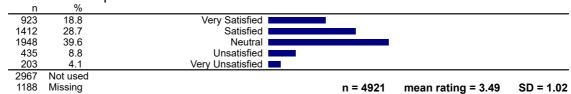
Student-focused legal services

n	%				
967	21.4	Very Satisfied			
1326	29.3	Satisfied			
1965	43.4	Neutral			
172	3.8	Unsatisfied			
97	2.1	Very Unsatisfied			
3372	Not used				
1177	Missing		n = 4527	mean rating = 3.64	SD = 0.93


Employment and career advice

n	%		
1096	19.2	Very Satisfied	
2018	35.4	Satisfied	
1894	33.3	Neutral	
488	8.6	Unsatisfied	
198	3.5	Very Unsatisfied ■	
2193	Not used		
1189	Missing	n = 5694 mean rating = 3.58	SD = 1.00

Services that help students with their financial affairs



Services that help students obtain insurance against personal accidents



Services that help students develop their study skills

n	%				
1181	20.8	Very Satisfied			
2172	38.2	Satisfied			
1880	33.1	Neutral			
327	5.7	Unsatisfied			
127	2.2	Very Unsatisfied ■			
2175	Not used				
1214	Missing		n = 5687	mean rating = 3.70	SD = 0.94

Advice on matters relating to the University's rules or policies

n	%		
1093	20.5	Very Satisfied	
1918	35.9	Satisfied	
1883	35.2	Neutral	
290	5.4	Unsatisfied 	
160	3.0	Very Unsatisfied	
2489	Not used		
1243	Missina	n = 5344 mean rating = 3.65	SD = 0.96

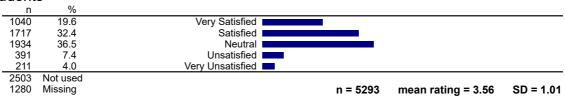
Assistance in advocating students' interests in matters arising under the University's rules or policies

n	%				
1063	20.8	Very Satisfied			
1709	33.4	Satisfied			
1873	36.6	Neutral			
295	5.8	Unsatisfied			
178	3.5	Very Unsatisfied			
2700	Not used				
1258	Missina		n = 5118	mean rating = 3.62	SD = 0.99

Information to help students transition to the University

n	%				
1163	20.2	Very Satisfied			
2035	35.3	Satisfied			
1899	32.9	Neutral			
485	8.4	Unsatisfied			
186	3.2	Very Unsatisfied			
2041	Not used				
1267	Missina		n = 5768	mean rating = 3.61	SD = 1.00

Services, programs, and facilities to help meet the specific needs of international students



4 How well do you understand the purpose of the SSAF?



5 How well do you understand where SSAF funds are spent?

n	%		
754	9.7	Very well	
1205	15.6	Quite well	
2055	26.5	Somewhat	
1372	17.7	A little	
2355	30.4	Not at all	
1335	Missing		•
	· ·	n = 7741 mean rating = 2.56	SD = 1.32